

Partition

The ability to create different configurations and uses with a single system. That makes our range of partitioning versatile and flexible to use. The modular construction means that up to a maximum of four partition panels can be connected to each other easily with just one foot.

Partition whiteboard Partition whiteboard









LIFETIME







More info on customised printing? See page 33

Dimensions Article number 180 x 120 cm 13006.123 140 x 120 cm 13006.122 110 x 120 cm 13006.121 180 x 100 cm 13006.113 140 x 100 cm 13006.112 110 x 100 cm 13006.111 180 x 80 cm 13006.103

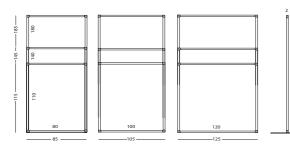
140 x 80 cm

110 x 80 cm

Feet (2 per partition) and additional coupling elements must be ordered separately (see p. 162)

13006.102

13006.101



Partition whiteboard, white enamel



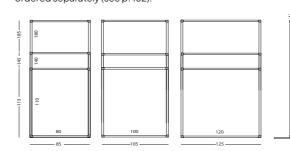


- Writing surface of double-sided white enamelled steel, fused at 800°C
- Suitable for very intensive and long-term use
- Anodised aluminium frame with plastic corner pieces
- Stable construction
- Up to 4 walls can be joined together with coupling elements
- Includes two shafts, two screws, two single cover caps and a two-way straight wall connection
- Magnetic, dry wipe



Article number Dimensions 180 x 120 cm 13006.999 140 x 120 cm 13006.999 110 x 120 cm 13006.999 180 x 100 cm 13006.999 140 x 100 cm 13006.999 $110 \times 100 \, cm$ 13006.999 13006.999 180 x 80 cm 140 x 80 cm 13006.999 110 x 80 cm 13006.999

Feet (2 per partition) and additional coupling elements must be ordered separately (see p. 162).



Partition whiteboard, printed

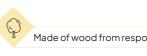








- Writing surface of double-sided, full-colour printed steel sublimation
- Suitable for normal to fairly intensive use
- Anodised aluminium frame with plastic corner pieces
- Stable construction
- Up to 4 walls can be joined together with coupling elements
- Includes two shafts, two screws, two single cover caps and a two-way straight wall connection
- Magnetic, dry wipe



Made of wood from responsibly managed forests

158 We make it visible 159 www.smit-visual.com

Partition pinboard












Article number Dimensions

180 x 120 cm 13006.923 + colour code 140 x 120 cm 13006.922 + colour code 110 x 120 cm 13006.921 + colour code 180 x 100 cm 13006.913 + colour code 140 x 100 cm 13006.912 + colour code 110 x 100 cm 13006.911 + colour code 13006.903 + colour code 180 x 80 cm 13006.902 + colour code 140 x 80 cm 13006.901 + colour code 110 x 80 cm

13006.999 + colour code + size Other colours

Feet (2 per partition) and additional coupling elements must be ordered separately (see p. 162).



Partition pinboard, Camira






- The Camira is colourfast, durable, anti-lint, flame-resistant, washable and environmentally friendly
- Suitable for very intensive and long-term use
- Anodised aluminium frame with plastic corner pieces
- Stable construction
- Up to 4 walls can be joined together with coupling elements
- Includes two shafts, two screws, two single cover caps and a two-way straight wall connection



Standard colours













Other colours



YS079 - Panama

We make it visible



YS097 - Bluebell









YS165 - Adobo



YS009 - Havana

YS156 - Madura

YS159 - Lombok

YS168 - Tortuga


160 www.smit-visual.com

Partition accessories













Description Connector plugs

Article number

4-way 3-way

51401.053 51401.052 51401.051

Feet

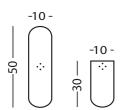
2-way

14013.150 Free-standing 14013.151 Wall position 14013.152 Wheeled*

Flexible wall hook set 14010.115







Partition, accessories



- The modular construction means that up to a maximum of four partition panels can be connected to each other easily with just one foot.
- Flexible wall hook set: comprising 2 flexible wall hooks, white, 2 Perlon cords of 150 cm and 2 hooks to hang things on



